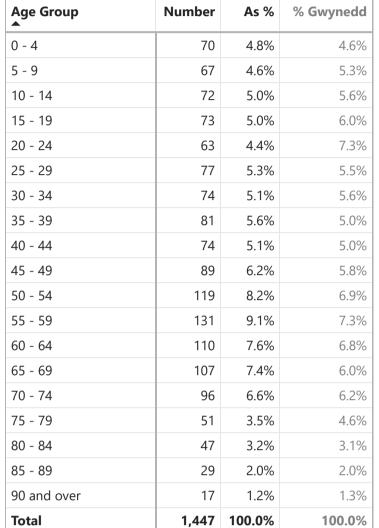
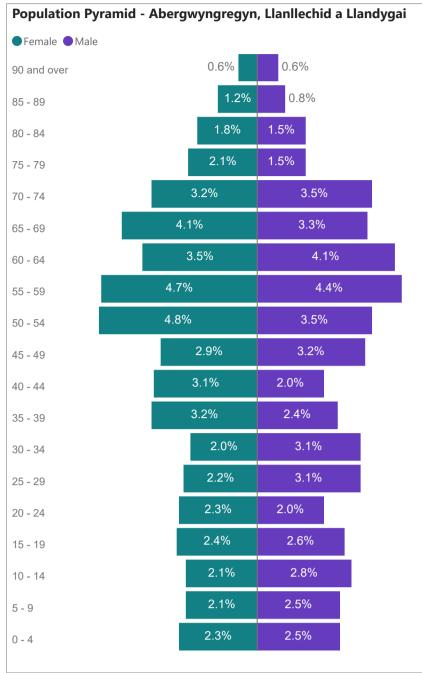


Population and Dwellings

Sex	Number	As %	% Gwynedd
Female	732	50.6%	51.0%
Male	715	49.4%	49.0%
Total	1,447	100.0%	100.0%





Type of Dwelling	Number	As %	% Gwynedd
Whole house or bungalow: Detached	256	42.5%	34.7%
Whole house or bungalow: Semidetached	258	42.8%	25.4%
Whole house or bungalow: Terraced	54	9.0%	29.9%
Flat, maisonette or apartment	31	5.1%	9.6%
A caravan or other mobile or temporary structure	4	0.7%	0.4%
Total	603	100.0%	100.0%
Household Composition	Number	As %	% Gwynedd
One-person household	186	30.7%	34.6%
Single family household: All aged 66 years and over	74	12.2%	10.5%
Single family household: Couple family household	247	40.8%	38.5%
Single family household: Lone parent household	62	10.2%	10.5%
Other household types	37	6.1%	6.0%
Total	606	100.0%	100.0%
Tenure of household	Number	As %	% Gwynedd
Tenure of nousenoid	Number	A5 /0	76 Gwylledd
Owned: Owns outright	252	41.7%	43.5%
Owned: Owns with a mortgage or loan or shared ownership	152	25.2%	22.2%
Rented: Social rented	57	9.4%	16.7%
Rented: Private rented or lives rent free	143	23.7%	17.5%

100.0%

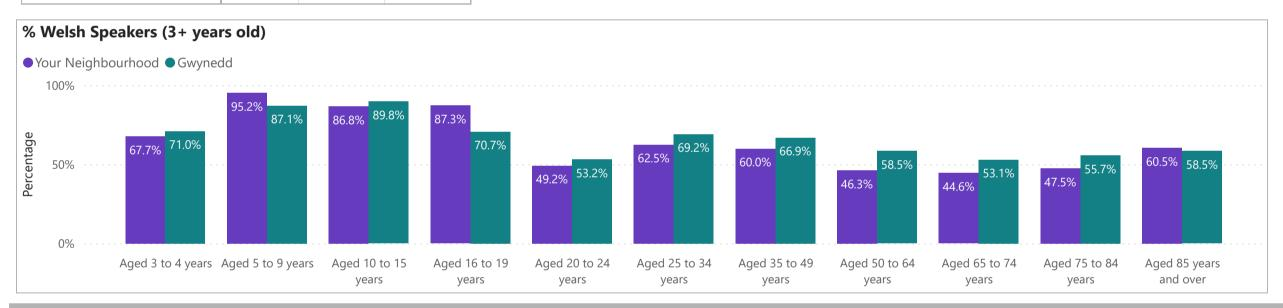
100.0%

604

Welsh Speakers

Total

Welsh speakers (3+ years old) ▲	Number	As %	% Gwynedd
Can speak Welsh	809	57.8%	64.4%
Cannot speak Welsh	591	42.2%	35.6%
Total	1,400	100.0%	100.0%



Population Characteristics

Ethnic Group

National identity	Number	→ As %	% Gwynedd
Welsh only identity	786	54.6%	59.3%
British only identity	260	18.1%	15.3%
English only identity	125	8.7%	11.0%
Non-UK identity only	103	7.2%	3.9%
Welsh and British only identity	84	5.8%	4.4%
Any other combination of only UK identities	38	2.6%	2.6%
UK identity and non-UK identity	24	1.7%	1.4%
English and British only identity	20	1.4%	2.2%
Total	1,440	100.0%	100.0%

lotai	1,440	100.076	100.076
Country of Birth	Number	As %	% Gwynedd
Wales	931	64.7%	66.6%
England	375	26.1%	27.1%
All other European Countries	45	3.1%	2.2%
Middle East and Asia	44	3.1%	1.7%
Scotland	14	1.0%	0.6%
Africa	7	0.5%	0.6%
Northern Ireland	7	0.5%	0.3%
The Americas and the Caribbean	7	0.5%	0.5%
Ireland	6	0.4%	0.3%
Antarctica and Oceania (including Australasia)	3	0.2%	0.2%
Great Britain not otherwise specified	0	0.0%	0.0%
United Kingdom not otherwise specified	0	0.0%	0.0%
Total	1,439	100.0%	100.0%

		▼	
White: English, Welsh, Scottish, Northern Irish or British	1,308	91.0%	93.3%
White: Gypsy or Irish Traveller, Roma or Other White	56	3.9%	2.5%
Other Ethnic group	38	2.6%	0.5%
Mixed or Multiple ethnic groups	12	0.8%	1.1%
White: Irish	12	0.8%	0.5%
Asian, Asian British or Asian Welsh	7	0.5%	1.7%
Black, Black British, Black Welsh, Caribbean or African	5	0.3%	0.4%
Total	1,438	100.0%	100.0%

Number

As % | % Gwynedd

Religion	Number	→ As %	% Gwynedd
Christian	652	45.3%	46.2%
No religion	609	42.3%	44.2%
Not answered	106	7.4%	7.3%
Muslim	34	2.4%	1.0%
Other religion	19	1.3%	0.7%
Hindu	15	1.0%	0.2%
Buddhist	3	0.2%	0.4%
Jewish	1	0.1%	0.1%
Sikh	0	0.0%	0.0%
Total	1,439	100.0%	100.0%

Health and Care

General Health	Number	As %	% Gwynedd
Very good health	760	52.9%	49.9%
Good health	437	30.4%	31.6%
Fair health	178	12.4%	13.3%
Bad health	36	2.5%	4.0%
Very bad health	27	1.9%	1.1%
Total	1,438	100.0%	100.0%

Disability (Disabled under the Equality Act)	Numb er	As %	% Gwynedd
Disabled: Day-to-day activities limited a lot	108	7.5%	8.3%
Disabled: Day-to-day activities limited a little	156	10.8%	10.8%
Not disabled	1,174	81.6%	80.8%
Total	1,438	100.0%	100.0%

Unpaid Care (Population 5+ years old)	Number	As %	% Gwynedd
Provides no unpaid care	1,242	91.1%	91.1%
Provides 19 or less hours unpaid care a week	65	4.8%	4.1%
Provides 20 to 49 hours unpaid care a week	16	1.2%	1.7%
Provides 50 or more hours unpaid care a week	41	3.0%	3.1%
Total	1,364	100.0%	100.0%

Data Source

Data : Census 2021, Office for National Statistics

Data based on Neighbourhoods (Lower Super Output Areas / LSOAs). They comprise between 400 and 1,200 households and have a usually resident population between 1,000 and 3,000 persons.

Note: The figures for the individual areas do not add up to the exact total of Gwynedd due to the ONS's method of slightly adjusting the figures for small areas to protect confidentiality